

NCERT Solutions for Class 6 Maths Chapte13 Symmetry

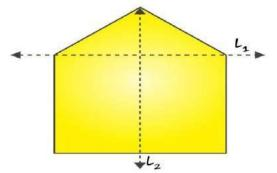
EXERCISE 13.1

PAGE NO: 263

1. List any four symmetrical objects from your home or school. Solutions:

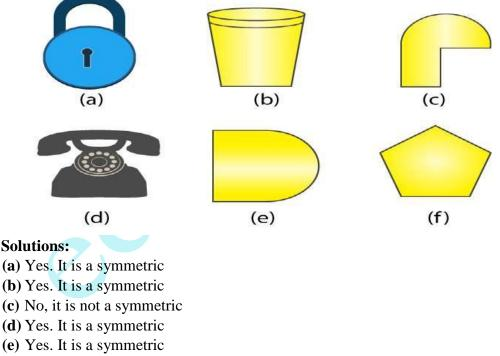
The four symmetrical objects are black board, the table top, a pair of scissors, the computer disc etc.

2. For the given figure, which one is the mirror line, l_1 or l_2 ?



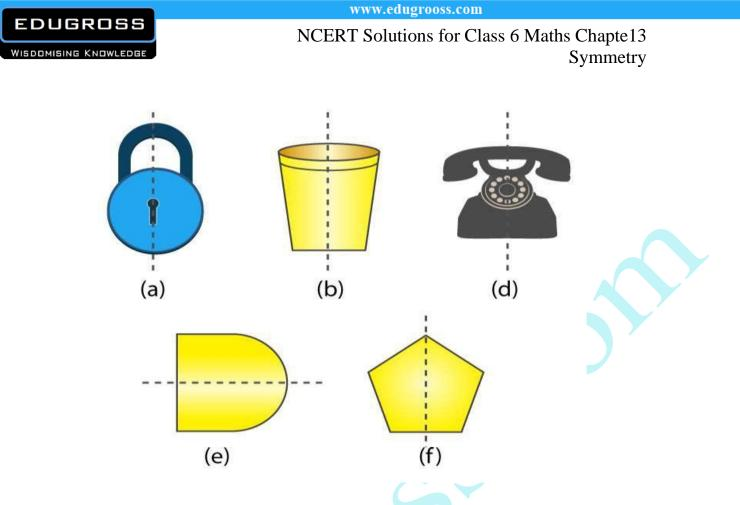
Solutions: l_2 is the mirror line of the figure. When given figure is folded about the line l_2 the left part exactly cover the right part and vice versa

3. Identify the shapes given below. Check whether they are symmetric or not. Draw the line of symmetry as well.

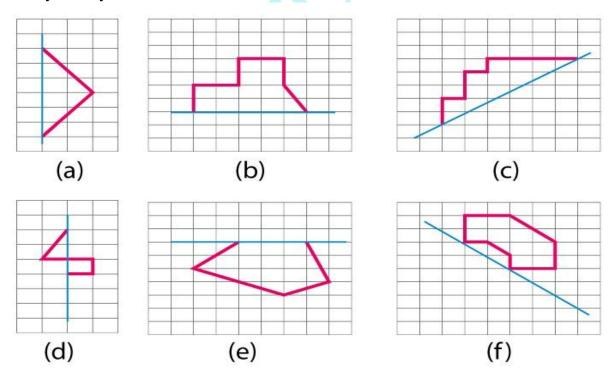


(f) Yes. It is a symmetric

The following figures given below are the line of symmetry



4. Copy the following on a squared paper. A square paper is what you would have used in your arithmetic notebook in earlier classes. Then complete them such that the dotted line is the line of symmetry.

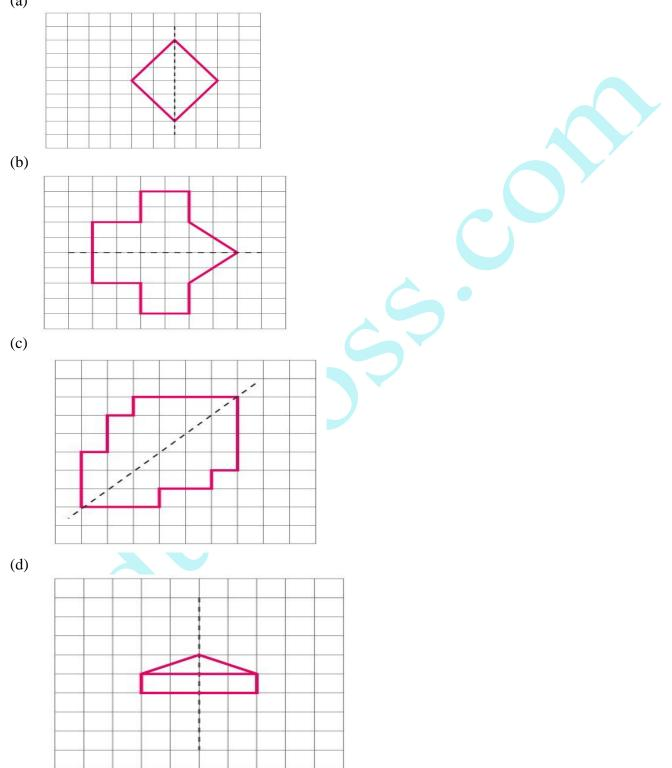


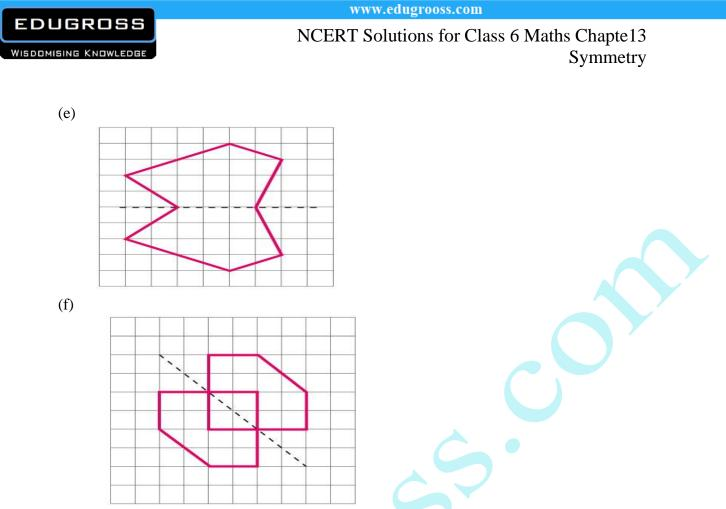


NCERT Solutions for Class 6 Maths Chapte13 Symmetry

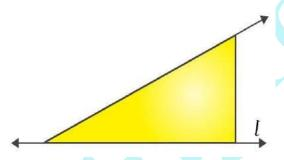
Solutions:

To make the dotted line as a line of symmetry the given figure may be drawn as follows (a)

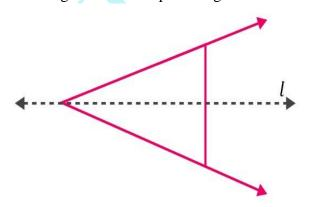




5. In the figure, l is the line of symmetry. Complete the diagram to make it symmetric.

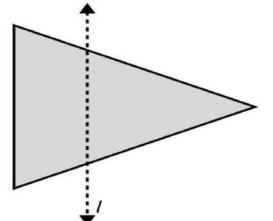


Solutions: The below figure is the complete diagram to make it symmetric



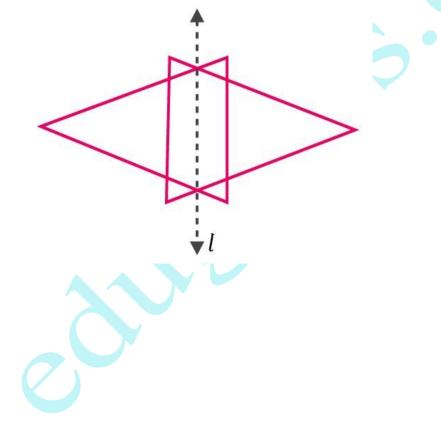


6. In the figure, l is the line of symmetry. Draw the image of the triangle and complete the diagram so that it becomes symmetric.



Solutions:

The required triangle may be drawn as follow to make it symmetric





NCERT Solutions for Class 6 Maths Chapte13 Symmetry

(c)

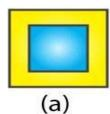
(f)

(i)

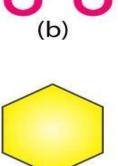
EXERCISE 13.2

PAGE NO: 267

1. Find the number of lines of symmetry for each of the following shapes :

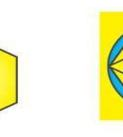


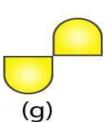




(e)

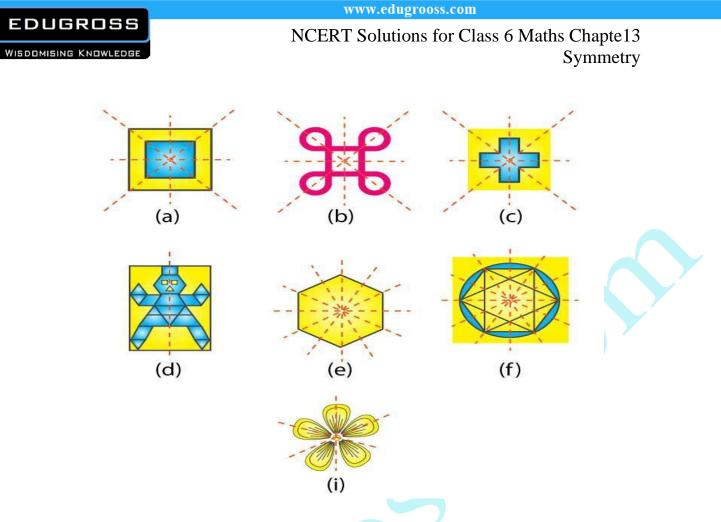
(h)



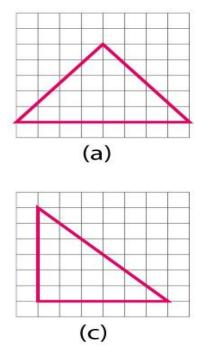


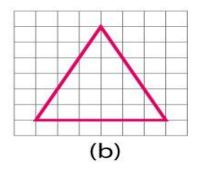
Solutions:

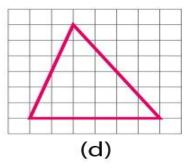
- (a) For the given figure there are 4 lines of symmetry.
- (b) For the given figure there are 4 lines of symmetry.
- (c) For the given figure there are 4 lines of symmetry.
- (d) For the given figure there is only 1 line of symmetry.
- (e) For the given figure there are 6 lines of symmetry.
- (f) For the given figure there are 6 lines of symmetry.
- (g) For the given figure there is no line of symmetry.
- (h) For the given figure there is no line of symmetry.
- (i) For the given figure there are 3 lines of symmetry. Now we may observe the lines of symmetry in the above figures as follows



2. Copy the triangle in each of the following figures on squared paper. In each case, draw the line(s) of symmetry, if any and identify the type of triangle. (Some of you may like to trace the figures and try paper-folding first!)





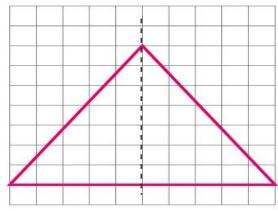




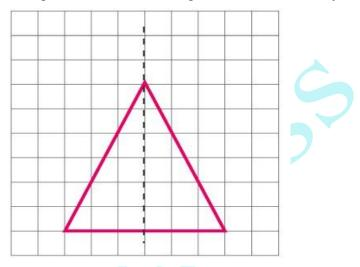
NCERT Solutions for Class 6 Maths Chapte13 Symmetry

Solutions:

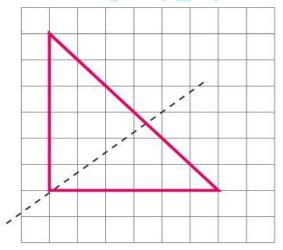
(a) The given triangle is an isosceles triangle. Here it will be only 1 line of symmetry.



(b) The given triangle is an isosceles triangle. Here it will be only 1 line of symmetry.



(c) The given triangle is a right angled triangle. Here it will be only 1 line of symmetry.



(d) The given triangle is a scalene triangle. Here it will be no line of symmetry.

3. Complete the following table.

Shape	Rough figure	Number of lines of symmetry
Equilateral triangle		3
Square		
Rectangle		
Isosceles triangle		
Rhombus		
Circle		

Solutions:

The given table is completed as follows:

 www.edugrooss.com

NCERT Solutions for Class 6 Maths Chapte13 Symmetry

Shape	Rough figure	Number of lines of symmetry
Equilateral triangle		3
Square		4
Rectangle		2
Isosceles triangle		1
Rhombus		2
Circle		L Infinite

In case of circles we find infinite lines. Here some lines of symmetry are drawn. Similarly, we can draw more symmetric lines for the circle.



www.edugrooss.com NCERT Solutions for Class 6 Maths Chapte13

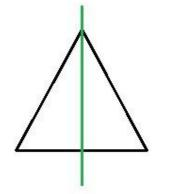
Symmetry

- 4. Can you draw a triangle which has
- (a) exactly one line of symmetry?
- (b) exactly two lines of symmetry?
- (c) exactly three lines of symmetry?
- (d) no lines of symmetry?

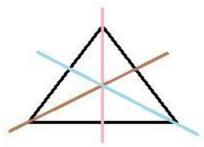
Sketch a rough figure in each case.

Solutions:

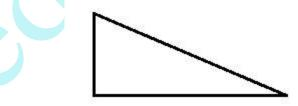
(a) Yes, we can draw an isosceles triangle which has only 1 line of symmetry.



- (b) No, we cannot draw a triangle which has 2 lines of symmetry.
- (c) Yes, we can draw an equilateral triangle which has 3 lines of symmetry.



(d) Yes, we can draw a scalene triangle which has no line of symmetry.



- 5. On a squared paper, sketch the following:
- (a) A triangle with a horizontal line of symmetry but no vertical line of symmetry.
- (b) A quadrilateral with both horizontal and vertical lines of symmetry.
- (c) A quadrilateral with a horizontal line of symmetry but no vertical line of symmetry.

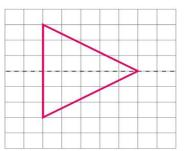


NCERT Solutions for Class 6 Maths Chapte13 Symmetry

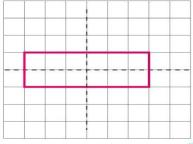
- (d) A hexagon with exactly two lines of symmetry.
- (e) A hexagon with six lines of symmetry.

Solutions:

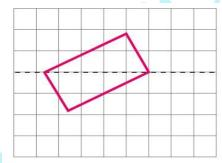
(a) A triangle with a horizontal line of symmetry but no vertical line of symmetry can be drawn as follows



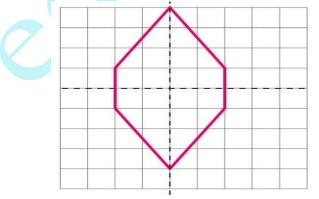
(b) A quadrilateral with both horizontal and vertical lines of symmetry can be drawn as follows



(c) A quadrilateral with a horizontal line of symmetry but no vertical line of symmetry can be sketched as follows



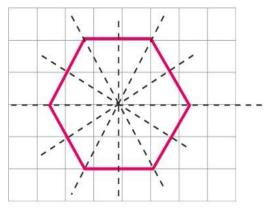
(d) A hexagon with exactly two lines of symmetry may be drawn as follows



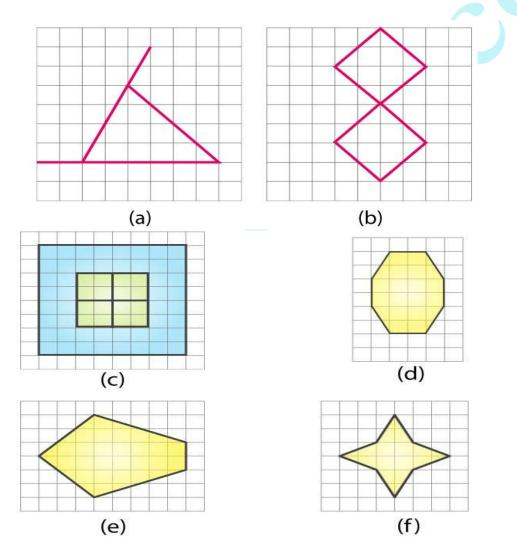


www.edugrooss.com NCERT Solutions for Class 6 Maths Chapte13 Symmetry

(e) A hexagon with 6 lines of symmetry may be drawn as follows



6. Trace each figure and draw the lines of symmetry, if any:

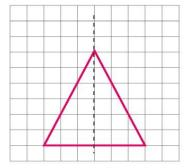




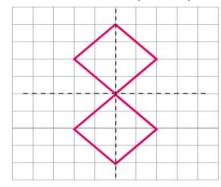
NCERT Solutions for Class 6 Maths Chapte13 Symmetry

Solutions:

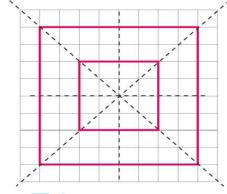
(a) The given figure is an isosceles triangle. Hence, there will be 1 line of symmetry.



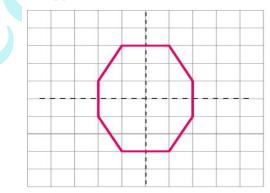
(b) The given figure has two lines of symmetry.



(c) The given figure has 4 lines of symmetry.



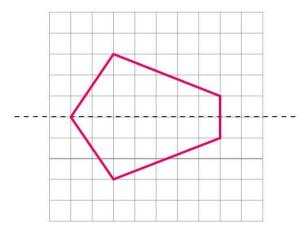
(d) The given figure is an octagonal which has 2 lines of symmetry.



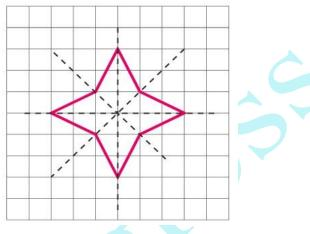


www.edugrooss.com NCERT Solutions for Class 6 Maths Chapte13 Symmetry

(e) The given figure has only 1 line of symmetry.



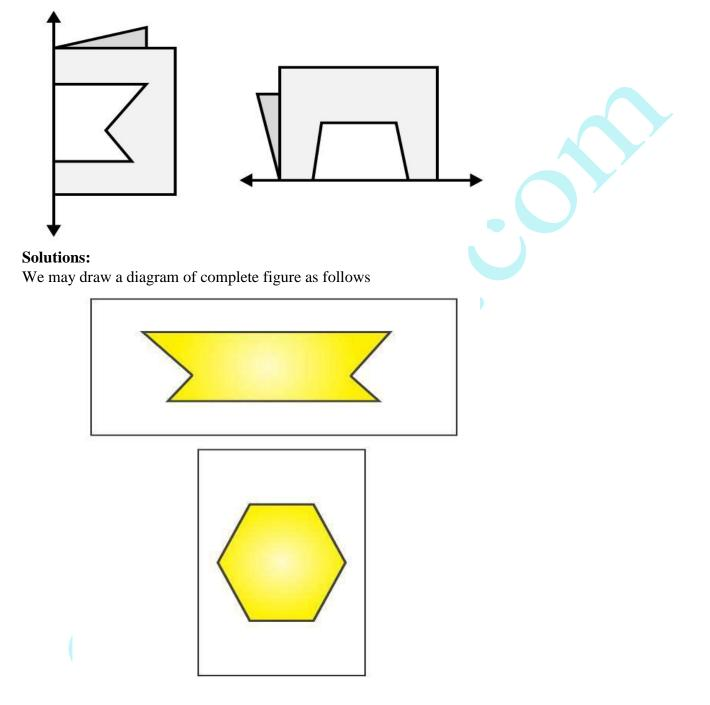
(f) The given figure has 4 lines of symmetry.



- 7. Consider the letters of English alphabets, A to Z. List among them the letters which have
- (a) vertical lines of symmetry (like A)
- (b) horizontal lines of symmetry (like B) (c) no lines of symmetry (like Q) Solutions:
- (a) Vertical lines of symmetry are A, H, I, M, O, T, U, V, W, X, Y.
- (b) Horizontal lines of symmetry are B, C, D, E, H, I, K, O, X. (c) No lines of symmetry are F, G, J, L, N, P, Q, R, S, Z.



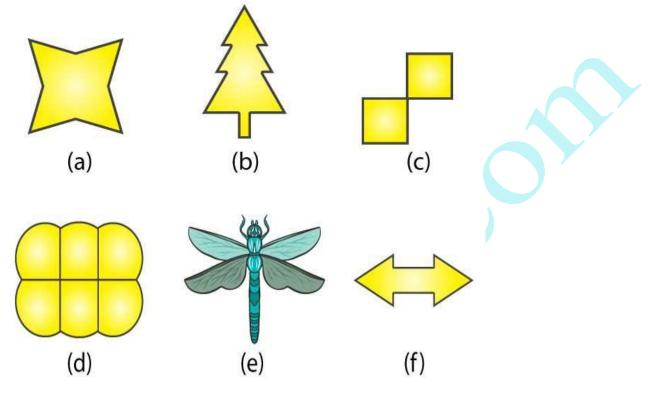
8. Given here are figures of a few folded sheets and designs drawn about the fold. In each case, draw a rough diagram of the complete figure that would be seen when the design is cut off.



EXERCISE 13.3

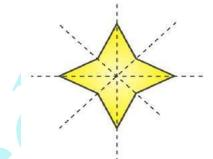
PAGE NO: 271

1. Find the number of lines of symmetry in each of the following shapes. How will you check your answers?



Solutions:

(a) For the given figure there are 4 lines of symmetry.



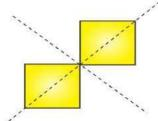
(**b**) For the given figure there is only 1 line of symmetry.



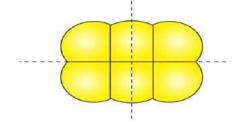


NCERT Solutions for Class 6 Maths Chapte13 Symmetry


(c) For the given figure there are 2 lines of symmetry.



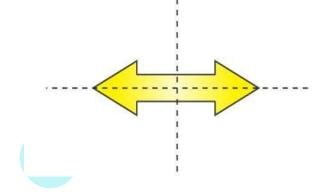
(d) For the given figure there are 2 lines of symmetry.



(e) For the given figure there is only 1 line of symmetry.

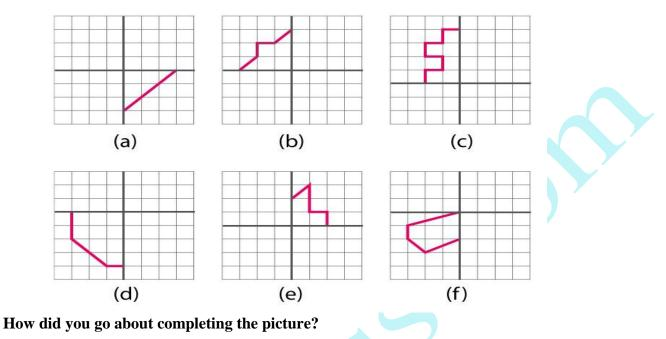


(f) For the given figure there are 2 lines of symmetry.





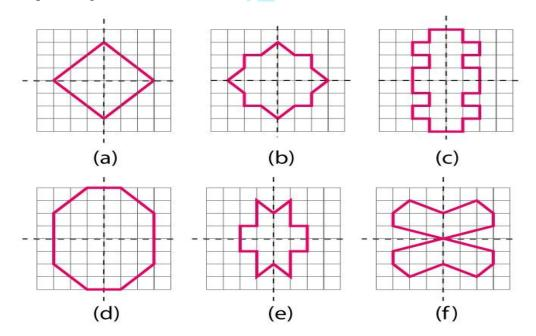
2. Copy the following drawing on squared paper. Complete each one of them such that the resulting figure has two dotted lines as two lines of symmetry.



Solutions:

We can complete these figures by drawing similar parts as shown in these figures. First about the vertical line of symmetry and then about the horizontal line of symmetry or first about the horizontal line of symmetry and then about the vertical line of symmetry.


Completed figures are as follows





NCERT Solutions for Class 6 Maths Chapte13 Symmetry

3. In each figure alongside, a letter of the alphabet is shown along with a vertical line. Take the mirror image of the letter in the given line. Find which letters look the same after reflection (i.e. which letters look the same in the image) and which do not. Can you guess why? Try for O E M N P H L T S V X



The letters having vertical line of symmetry will have same mirror images. These letters are O, M, H, T, V, X and thus these letters will look the same.