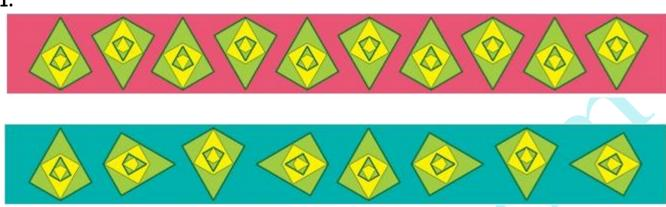


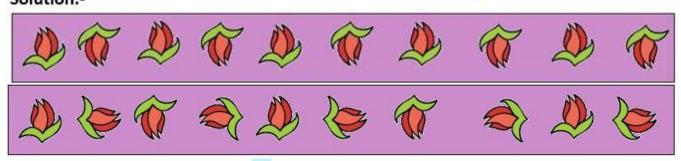
PAGE: 99

1.



Now you use these two rules to make patterns with this Solution:-





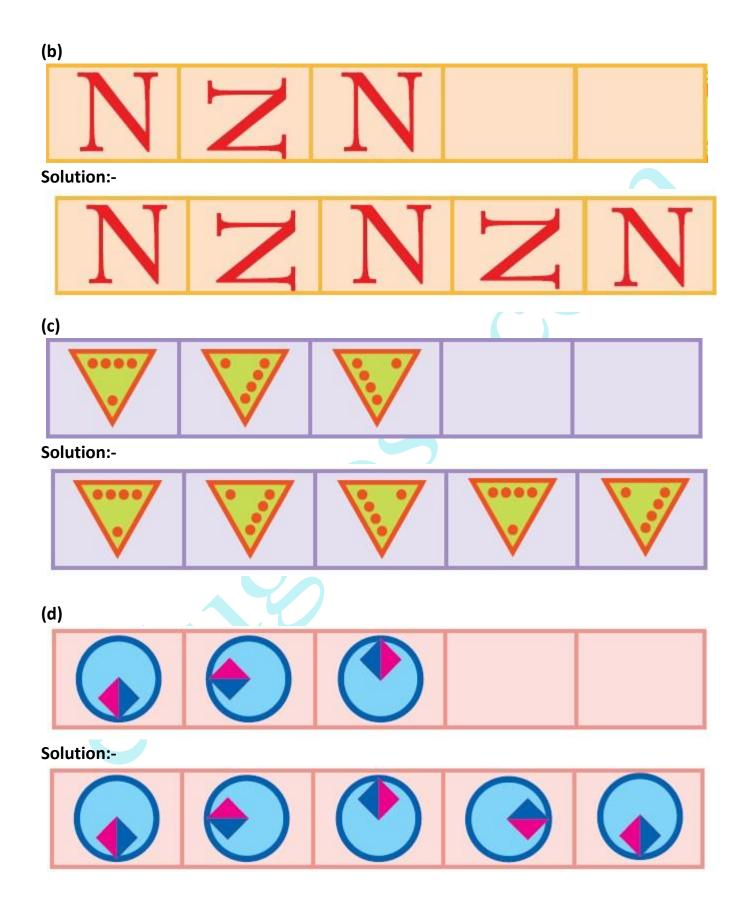
2. What should come next?

(a)











3. See this pattern (a)



The rule of the pattern is turning by 45°each time. Which will be the next? Tick (✓) the right one.



Solution:-




4. Using the same rule take it forward till you get back to what you started with. (a)



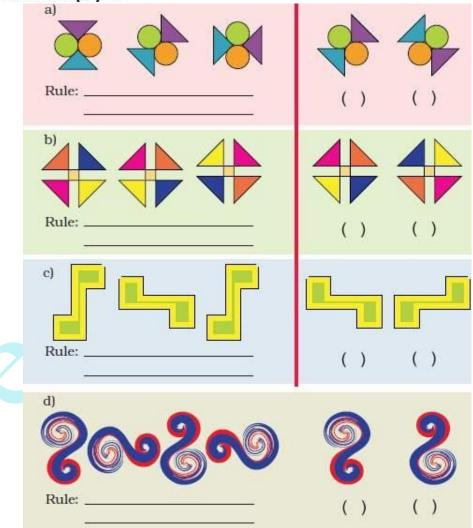






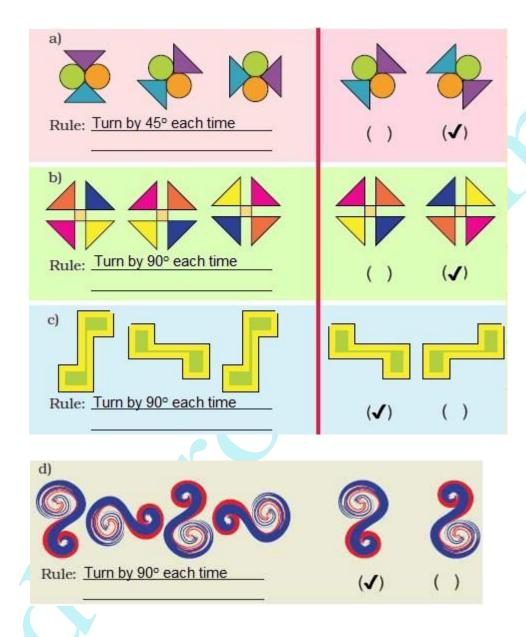


5. Some patterns are given below on the left side of the red line. For each pattern, write the rule. Then choose what comes next from the right side of the line and tick (✓) it.






Solution:-



6. Mark that picture which is breaking the rule. Also correct it.





Solution:-

The below marked picture is breaking the rule.



The correct rule is as shown in the picture below.





Solution:-

The below marked picture is breaking the rule.



The correct rule is as shown in the picture below.





(c)



Solution:-

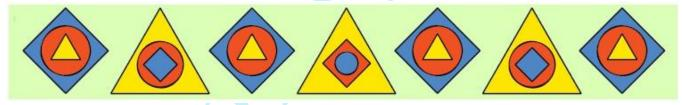
The below marked picture is breaking the rule.



The correct rule is as shown in the picture below.

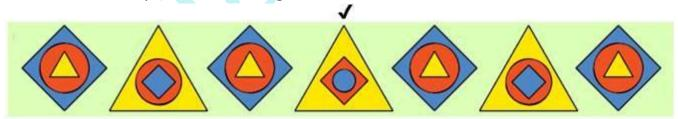


(d)

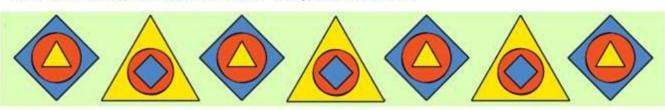


Solution:-

The below marked picture is breaking the rule.



The correct rule is as shown in the picture below.

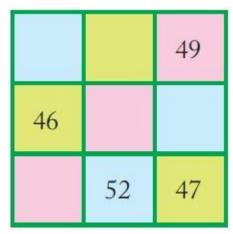


7. Magic Squares

Do you remember magic triangles? Come now, let's make some magic squares.

(i) Fill this square using all the numbers from 46 to 54. Rule:

The total of each line is 150.



Solution:-

From the question it is give that, total of each line is equal to 150.

So, let us take third row,

From the rule,
$$_{---}$$
 + 52 + 47 = 150

Therefore, number in the first box in third row = 51

Now, let us take first column,

From the rule, ____ +
$$46 + 51 = 150$$

Therefore, number in the first box in first column = 53

Let us take first row,

Therefore, number in the second box in first row = 48

Let us take second column,



Therefore, number in the second box in second column = 50 Let us take third column,

From the rule,
$$49 + \underline{\hspace{1cm}} + 47 = 150$$

 $\underline{\hspace{1cm}} + 96 = 150$
 $\underline{\hspace{1cm}} = 150 - 96$

Therefore, number in the second box in third column = 54

53	48	49
46	50	54
51	52	47

(ii) Fill this square using all the numbers from 21 to 29. Rule: The total of each side is 75.

25	

Solution:-

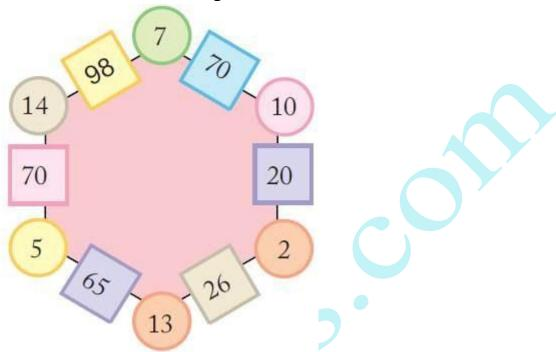
From the question it is give that, total of each line is equal to 75.

24	23	28
29	25	21
22	27	26



8. Magic Hexagons

Look at the patterns of numbers in hexagons. Each side has 2 circles and 1 box.



Look at the number 65 in the box. Which are the circles next to it? Can you see how the rule works?

Solution:-

The circles next to 65 are 5 and 13.

$$5 \times 13 = 65$$
 $5 \times 14 = 70$

The rule of this method is we get the number in each box by multiplying the numbers in the circles next to it.



(i) Use the same rule to fill the hexagons below.

(a)



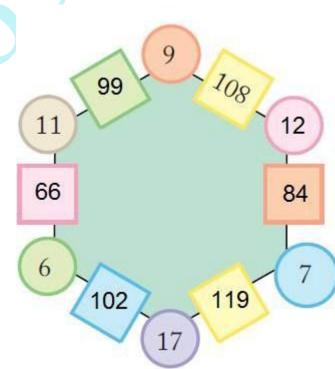
$$11 \times 9 = 99$$

$$11 \times 6 = 66$$

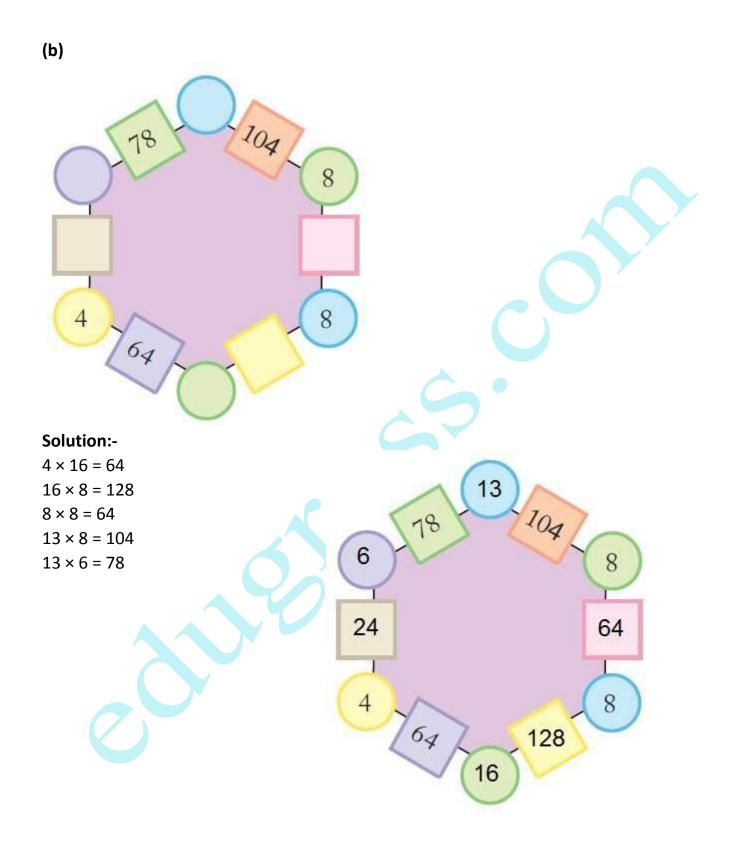
$$6 \times 17 = 102$$

$$17 \times 7 = 119$$

$$12 \times 7 = 84$$

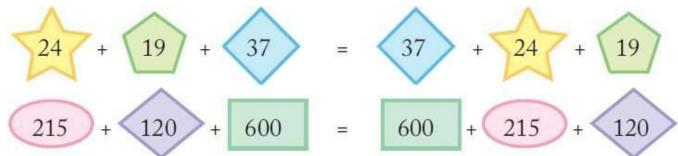








9. Numbers and Numbers



(i) Are they equal?

Solution:-

Yes, the mentioned equation are equal.

Because, let us consider left hand side (LHS) of first equation = 24 + 19 + 37

Now, Right hand side (RHS) = 37 + 24 + 19

By comparing LHS and RHS,

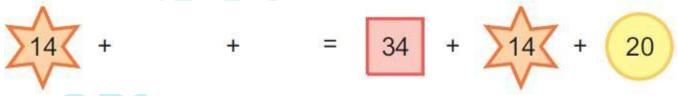
Then consider second equation, LHS = 215 + 120 + 600

$$LHS = 935$$

By comparing LHS and RHS,

$$LHS = RHS$$

(ii) Fill in the blank spaces in the same way. (a)



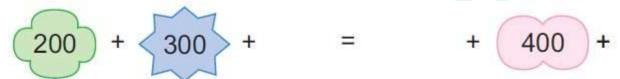


(b)

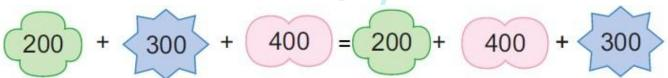
Solution:-



(c)



Solution:-



(iii) Now, look at this-

Check if it is true or not.

Solution:-

First consider the left hand side (LHS) = 48×13

Now consider right hand side (RHS) = 13×48

$$RHS = 624$$

By comparing LHS and RHS,



(iv) Now you try and change these numbers into special numbers (a) 28 Solution:-

Take another number	28
Now turn it back to front	82
Then add them together	110 ls
this a special number? No!	Why not?
OK, carry on with the number	110
Again turn it back to front	011
Then add the two together	121 Ah!
121 is a special number.	

(b) 132 Solution:-

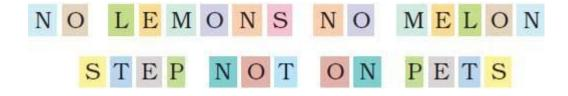
Take another number	132
Now turn it back to front	231
Then add them together	363 Ah!
363 is a special number.	

(c) 273 Solution:-

Take another number	273
Now turn it back to front	372
Then add them together	645 Is
this a special number? No!	Why not?
OK, carry on with the number	645
Again turn it back to front	546
Then add the two together	1191 ls
this a special number? No!	Why not?
OK, carry on with the number	1191
Again turn it back to front	1911
Then add the two together	3102 Is
this a special number? No!	Why not?
OK, carry on with the number	3102
Again turn it back to front	2013
Then add the two together	5115 Ah!
5115 is a special number.	



(v) Now let's use words in a special way.

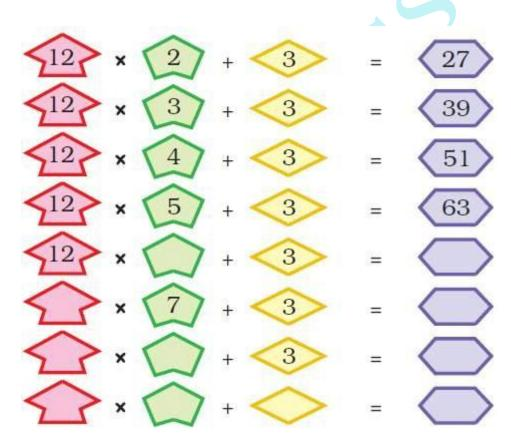


Did you notice that it reads the same from both sides — right to left and left to right? Solution:-

EYE, LEVEL, ROTATOR, NOON, REFER, TOP SPOT etc.

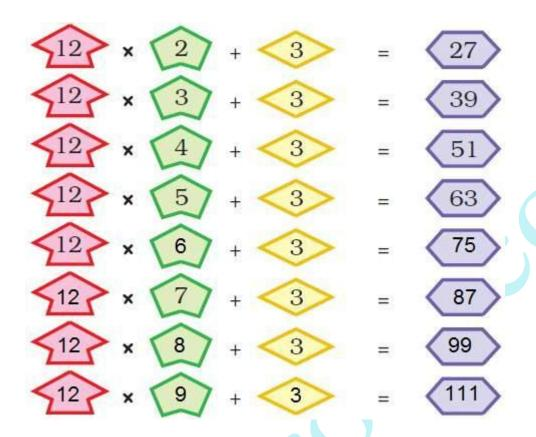
10. Some more Number Patterns

(i) Take any number. Now multiply it by 2, 3, 4 at every step. Also add 3 to it at each step. Look at the difference in the answer. Is it the same at every step?





Solution:-



Let us check difference in the answer, 39 - 27 = 12, 51 - 39 = 12, 63 - 51 = 12, 75 - 63 = 12, 87 - 75 = 12, 99 - 87 = 12, 111 - 99 = 12.

Therefore, the difference in the answer are same at every step.

(ii) Look at the numbers below. Look for the pattern. Can you take it forward?



$$(9-1) \div 8 = 1$$

$$(98 - 2) \div 8 = 12$$

$$(987 - 3) \div 8 = 123$$

$$(9876 - 4) \div 8 =$$

$$(98765 - 5) \div 8 =$$

$$(9-1) \div 8 = 1$$

$$(98-2) \div 8 = 12$$

$$(987 - 3) \div 8 = 123$$

$$(9876 - 4) \div 8 = \underline{1234}$$

$$(98765 - 5) \div 8 = 12345$$

$$(987654 - 6) \div 8 = 123456$$

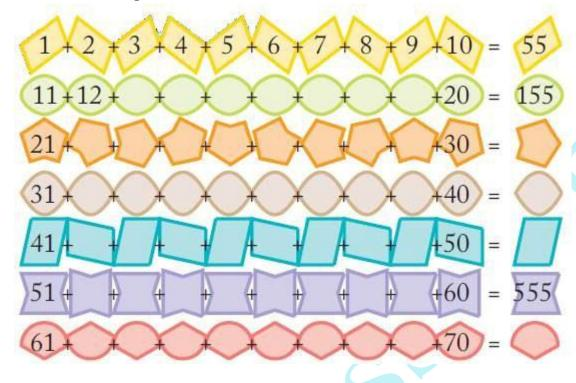
$$(\underline{9876543} - 7) \div 8 = 1234567$$

$$(98765432 - 8) \div 8 = 12345678$$

$$(987654321 - 9) \div 8 = 123456789$$



11. Smart Adding



$$1 + 2 + 3 + 4 + 5 + 6 + 7 + 8 + 9 + 10 = 55$$

 $11 + 12 + 13 + 14 + 15 + 16 + 17 + 18 + 19 + 20 = 155$
 $21 + 22 + 23 + 24 + 25 + 26 + 27 + 28 + 29 + 30 = 255$
 $31 + 32 + 33 + 34 + 35 + 36 + 37 + 38 + 39 + 40 = 355$
 $41 + 42 + 43 + 44 + 45 + 46 + 47 + 48 + 49 + 50 = 455$
 $51 + 52 + 53 + 54 + 55 + 56 + 57 + 58 + 59 + 60 = 555$
 $61 + 62 + 63 + 64 + 65 + 66 + 67 + 68 + 69 + 70 = 655$



(ii) Did you notice some pattern in the answers? Solution:-

Yes, I found that the difference in the answer are same i.e. 100 at every step.

12. Fun with Odd Numbers

Take the first two odd numbers. Now add them, see what you get. Now, at every step, add the next odd number. How far can you go on?

We can't predict, because there are infinite numbers.



13. Secret Numbers

Banno and Binod were playing a guessing game by writing clues about a secret number. Each tried to guess the other's secret number from the clues. Can you guess their secret numbers?

(i) It is larger than half of 100 It is more than 6 tens and less than 7 tens. The tens digit is one more than the ones digit. Together the digits have a sum of 11 Solution:-

It is larger than half of 100, i.e. number > 100

It is more than 6 tens and less than 7 tens = so, number lies between 70 and 60

The tens digit is one more than the ones digit = 6 - 1 = 5

Together the digits have a sum of 11 = 6 + 5 = 11

Therefore the number is 65

(ii) It is smaller than half of 100 It is more than 4 tens and less than 5 tens. The tens digit is two more than the ones digit. Together the digits have a sum of 6 Solution:-

It is smaller than half of 100 = number > 100

It is more than 4 tens and less than 5 tens = number lies between 40 and 50

The tens digit is two more than the ones digit = 4 - 2 = 2

Together the digits have a sum of 6 = 4 + 2 = 6

Therefore the number is 42

14. Number Surprises

a) Ask your friend rite — W down your age. Add 5 to it. Multiply the sum by 2. Subtract 10 from it. Next divide it by 2. What do you get? Is your friend surprised?

Solution:-

Let us assume the age be 11,

Then, adding 5 to it we get = 16

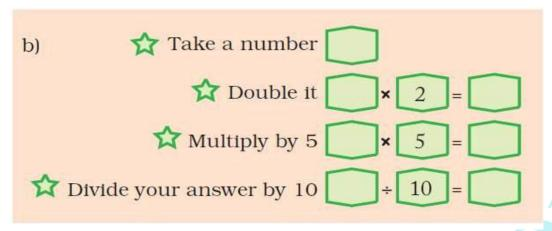
Multiply by 2 we get = 32

Subtract from 10 we get = 22

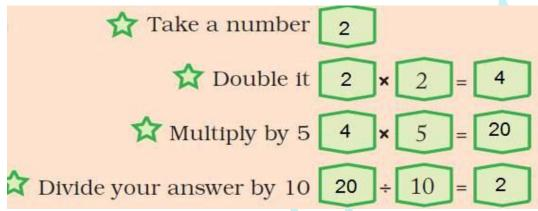
Divided by 2 we get = 11

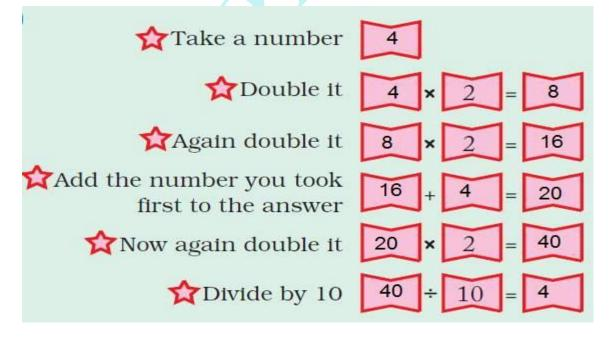
Yes, my friend was really surprised.





Solution:-







d) Look at this pattern of numbers and take it forward.

$$1 = 1 \times 1$$

$$121 = 11 \times 11$$

$$12321 = 111 \times 111$$

$$1234321 = ?$$

Solution:- 1

 $= 1 \times 1$

 $121 = 11 \times 11$

 $12321 = 111 \times 111$

 $1234321 = 1111 \times 1111$

123454321 = 11111 × 11111

12345654321 = 111111 × 111111

1234567654321 = 11111111 × 1111111