

## **Exercise Questions**

Page number - 160-161

## 1. What are macromolecules? Give examples.

#### **Solution:**

Maxromolecules are the biomolecules that are formed by the polymerization of a huge number of micromolecules possessing higher molecular weight. Micromolecules are found in colloidal state in the intercellular fluid due to their insoluble nature. Protein is a macromolecule.

## 2. Illustrate a glycosidic, peptide and a phospho-diester bond.

#### **Solution:**

Glycosidic bond - The bond between the individual monosaccharides is called a glycosidic linkage. This bond is formed between two carbon atoms of two adjacent monosaccharide units.

Peptide bond – It is a covalent bond. The amino acids in proteins are linked to one another through peptide bonds. It is formed between when the carboxyl group (-COOH) of one amino acid interacts with amino group (-NH2) of the adjacent amino acid when condensed.

$$R \xrightarrow{O} + N \xrightarrow{R'} R \xrightarrow{O} - N \xrightarrow{R'} + H_2O$$

$$OH \quad H$$



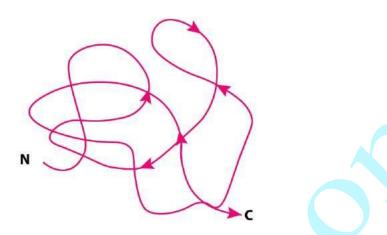
Phospho-diester bond - that joins successive sugar molecules in a polynucleotide. It is a strong covalent bond formed between two adjacent sugar groups and phosphate. These are the bonds that form the sugar phosphate backbone of the nucleic acids

## 3. What is meant by tertiary structure of proteins?

## **Solution:**

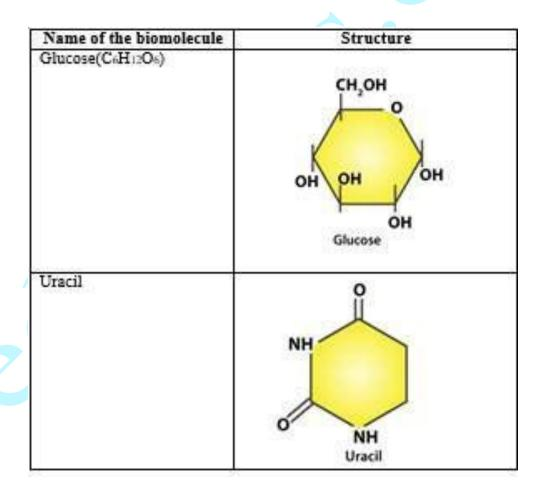
It is a structure that forms when the secondary coiled polypeptides are folded to produce a hollow, wollen balllike structure. It is folded such that the functional side groups appear on the surface while the inactive side groups are found inside.





4. Find and write down structures of 10 interesting small molecular weight biomolecules. Find if there is any industry which manufactures the compounds by isolation. Find out who are the buyers.

## **Solution:**



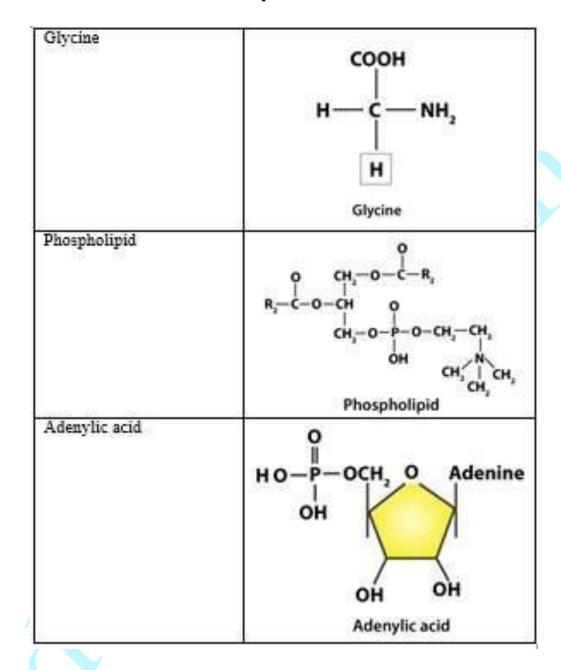






Charanal	90
Glycerol	сн,— он
	сн — он
	945 M. 1007-027
	сн, он
	Glycerol
Ribose	88
	HOCH, O
	(он
	он он
	Ribose
Cholesterol	
	4
	ОН
Adenosine	Cholesterol
Adenosine	
	HOCH, O Adenine
	он он
	Adenosine
	Tide Tropine





Compound	Manufacturer	Buyer
Starch	Premier starch products	Research institutes and
	private limited	laundries
Liquid Glucose	Imperial liquid glucose	Used in making flavored
		drink and in research
Enzymes like amylase,	Planet Biotech India	Used in research
protease, and cellulase		



5. Proteins have primary structure. If you are given a method to know which amino acid is at either of the two termini (ends) of a protein, can you connect this information to purity or homogeneity of a protein?

#### **Solution:**

Positional information of a protein is called the primary structure of the protein. The first amino acid in a protein is called N-terminal amino acid, and the last amino acid in a protein is called the C-terminal amino acid.

Yes, we can connect this information to check the purity or homogeneity of a protein. On the basis of carboxyl and amino groups, amino acids can be acidic, basic and neutral. Proteins can be acidic, basic and neutral.

6. Find out and make a list of proteins used as therapeutic agents. Find other applications of proteins (e.g., Cosmetics etc.)

#### **Solution:**

Following are the list of proteins used as the rapeutic agents.

Insulin, Oxytocin, Immunoglobin, Antidiuretic Hormone (ADH), Thrombin, Fibrinogen, Renin and streptokinases.

Some other applications are:

- Are used as artificial sweeteners. Thaumatin is a low-calorie sweetner.
- Proteins are used as dietry supplements to maintain health
- They are used in creams and shampoos
- 7. Explain the composition of triglyceride.

#### **Solution:**

When glycerol combines with three fatty acids on each of the OH groups through ester bonds, it is known as triglyceride.



Triglyceride

All the three fatty acids of a triglyceride in pure fat are similar while in mixed fat, they are dissimilar.

# 8. Can you describe what happens when milk is converted into curd or yoghurt, from your understanding of proteins

#### **Solution:**

During fermentation, milk protein such as casein is denatured which transforms globular proteins into fibrous proteins. This change is responsible for the production of curd or yoghurt.

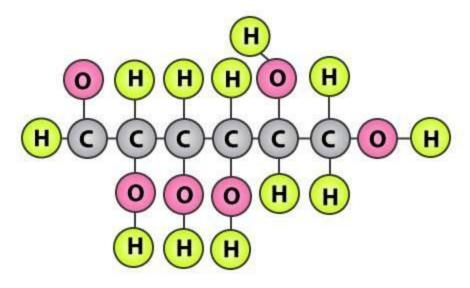
9. Can you attempt building models of biomolecules using commercially available atomic models (Ball and Stick models).

#### **Solution:**

Yes, Biomolecules can be represented by ball and stick model. Here bonds which holds the molecule are indicated by sticks while the atoms are represented by balls.

The figure below is a model of D-glucose where atoms of hydrogen are indicated by green balls, oxygen atoms are represented by pink balls and carbon atoms are represented by grey balls.





10. Attempt titrating an amino acid against a weak base and discover the number of dissociating (ionizable) functional groups in the amino acid.

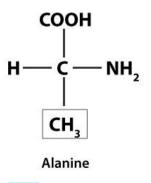
#### **Solution:**

The pH of the amino acid is recorded, and the weak base is slowly supplemented to the amino acids while continuously noting the pH. The number of changes recorded, indicates the number of ionisable functional groups –COOH in the acidic range and –NH<sub>2</sub> in the alkaline range.

#### 11. Draw the structure of the amino acid, alanine.

#### **Solution:**

The structure of Alanine is as follows:



## 12. What are gums made of? Is Fevicol different?

#### **Solution:**

Gums are heteropolysaccharides formed by different monosaccharide units associated by glycosidic bonds. On



the other hand, fevicol is different from gums as it is made up of synthetic polymers.

13. Find out a qualitative test for proteins, fats and oils, amino acids and test any fruit juice, saliva, sweat and urine for them.

#### **Solution:**

## Qualitative test for proteins

Biuret test: Biuret test identifies presence of proteins by turning the colour of the solution to light blue to purple.

## Qualitative test for fats and oils

Grease test for oils: Certain oils give a translucent stain on blue paper. This test can be used to detect the presence of oils and fats.

## Qualitative test for amino acids

## Ninhydrin test:

Upon adding ninhydrin reagent to the solution, colour of the solution turns to pink, purple or blue based on the type of amino acid.

Test	Name of item	Procedure	Result	Conclusion
Biuret's	Fruit	Juice + biuret's	Change of color from light blue to	Presence of protein
test	juice	reagent	purple	-
	Saliva	Saliva + biuret's	Change of color from light blue	to Presence of protein
		reagent pur	rple	_
	Sweat	Sweat + biuret's	Colour does not change	Absence of protein
		reagent		•
	Urine	Drops of urine +	Change of color from light blue	to Presence of protein
		biuret's reagent	purple	_
Grease Fru	it Few dro	ps of Translucen	t spot not observed Absence of oils	and fats test juice
juic	e on brown			-
		paper		
	Saliva	Few drops of	Translucent spot not observed	Absence of oils and fats
		saliva on brown		
		paper		
	Sweat	Water added	Oil presence	Fats or oils can be present
		with sweat Solubil	ty	
test	Urine	Water added to	Slight oily presence	Fats may or may not be present
		a few drops of		
		urine		
Ninhydrin 1	Fruit	Juice+ninhydrin	Change of color from no color t	o Presence of
amino acid	I .	juice reagent (bo		
	[	]	F F , F	



Saliva saliva+ninhydrin Change of color from no color to Presence of

amino acids reagent (boil for purple, pink or blue

few minutes)

Sweat sweat+ninhydrin No color change Absence of amino acids

reagent (boil for

few minutes)

Urine urine+ninhydrin Depending upon type of amino Presence of amino acids

reagent (boil for acid, colourless solution changes

few minutes) to purple, pink or blue color

14. Find out how much cellulose is made by all the plants in the biosphere and compare it with how much of paper is manufactured by man and hence what is the consumption of plant material by man annually. What a loss of vegetation!

#### **Solution:**

Biosphere produces about 100 billion tonnes of cellulose out of 170 billion tonne of total organic matter. Production of paper consumes about 0.5 billion tonne of wood. Trees are also utilized for other purposes including food, medicines, timber, spices etc. An approximate estimate of 1.5 billion tonnes of food is required. Wood requirement for various purposes include 2 billion tons. Therefore, it is difficult to gauge the annual consumption of plant material by man. Thus, the use of cellulose led to a great loss to the vegetation.

#### 15. Describe the important properties of enzymes.

#### **Solution:**

Almost all the enzymes are proteins. Important properties of enzymes are as follows:

- They have a higher molecular weight and are complex macromolecules
- They catalyse the biochemical reactions involved in the cell, assisting in breaking down larger molecules into simpler molecules or getting together two smaller molecules to form a larger one
- Enzymes do not initiate but accelerate a reaction
- They affect the rate of biochemical reaction and do not influence the direction of the reaction
- They are action-specific
- Higher turnover of enzymes causes an increase in the efficieny of a reaction. Most of the enzymes have high turnover number.
- Enzymes are affected by temperature. As temperature increases, enzymatic activity decreases. Maximum activity is observed at 30-40 degree celscius.
- Maximum activity is observed at 6-8 pH level
- With increase in substrate concentration, the enzymatic velocity also increases reaching maximum velocity



